June 6-12



"My Heart Rejoiceth in the Lord"

comefollownekid.com

- 1. <u>Paper Bag Question Activity</u> I don't know if anyone else's kids love QR codes as much as ours do, but there were so many good stories in this week's material that we wanted to include, so we felt like we needed some QR materials to keep our kids' attention.
 - Print up the pictures and question strips from pages 4 and 5 below. Colored versions are on pages 7 and 8. Pictures for these were created by Crystal from www.theredcrystal.org. ©
 - Glue the pictures of Hannah and Naomi/Ruth onto paper bags.
 - Place the question strips inside of the bags. Put the Hannah questions inside of the Hannah bag and the Naomi/Ruth questions inside of the Naomi/Ruth paper bag.
 - Scan the QR code on the picture on the outside of whichever bag you decide to start with to watch the church video about that person. Spend as much time as needed discussing and summarizing the story.

 After the first video for that person, take turns pulling question strips out of the paper bag for each person.



Crystal from theredcrystal also made some puzzles for these. Click on the picture below to look at them on her website:



- 2. <u>Pictures, Samuel</u> Show the pictures on page 6 below. Review the stories of Ruth/Naomi and Hannah, and then tell them we're going to watch one more video about Hannah's son, Samuel. Watch and discuss the short video "<u>Samuel and Eli</u>" or "<u>Samuel the Prophet</u>" from the church. Talk about how we can be like Samuel and listen to the Lord.
 - The "Hear Him" activity in The Liahona magazine could also be fun to do with this.

- 3. <u>Scripture Draw</u> Watch "<u>Ruth and Naomi</u>" from Latter Day Kids to review their story. Then do the scripture draw on page 3 below.
- 4. <u>Treat</u> Show kindness to others like Ruth did by deciding on a treat to make for family/friends. It could be fun to decorate notes to go with the treats too.

Additional Idea from The Friend Magazine (Printable pieces that can be used for this are on page 9 below):

Grains of Service



Story: Read about Ruth in the scripture story on page 8. She worked hard and gathered grain to take care of her husband's mother. God blessed her for serving others.

Song: "When We're Helping" (Children's Songbook, 198)

Activity: Cut out pieces of paper in the shape of grain kernels. Use a stick or long piece of paper as a stem. Glue or tape your kernels to the stem to make a stalk of grain.

Whenever you serve someone, pull off a kernel. Keep going until the stem is bare!

Additional Idea from the Manual: "Perhaps Hannah's song will inspire you to find a creative way to express your gratitude to the Lord—a song, a painting, an act of service, or anything that communicates your feelings toward Him."

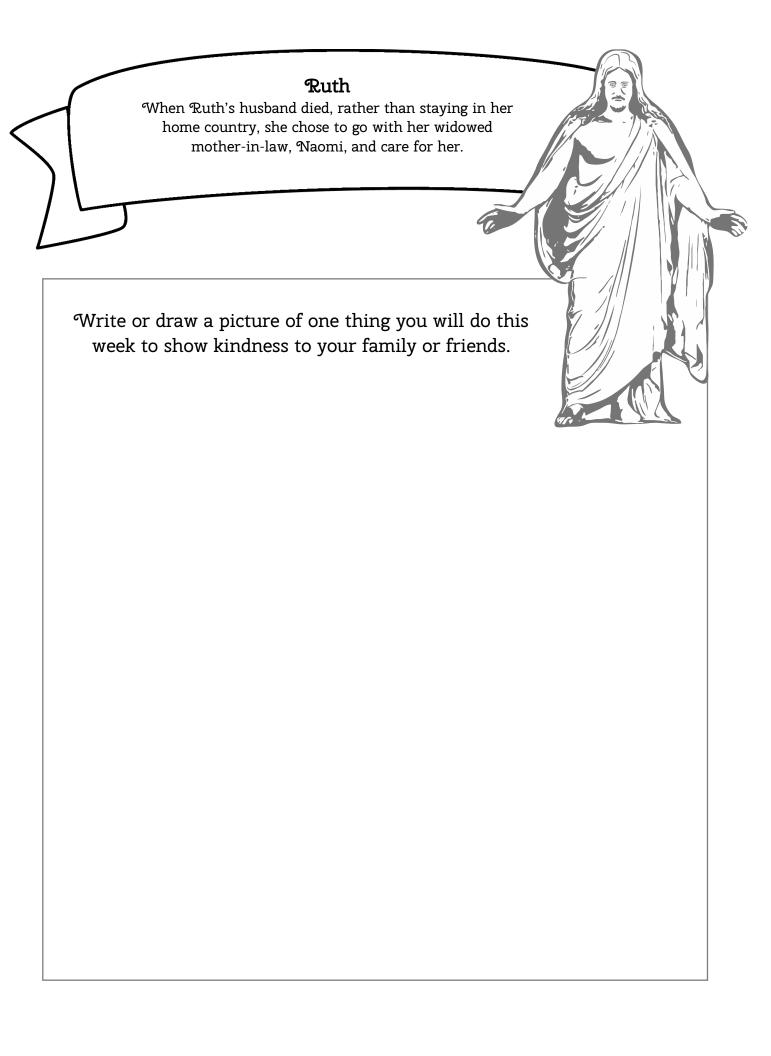
Additional Ideas.

More Great Free Ideas at www.theredcrystal.org
Old Testament Cartoon Videos from the Church Website
Women in the Old Testament game from The Friend
"Ruth and Naomi"

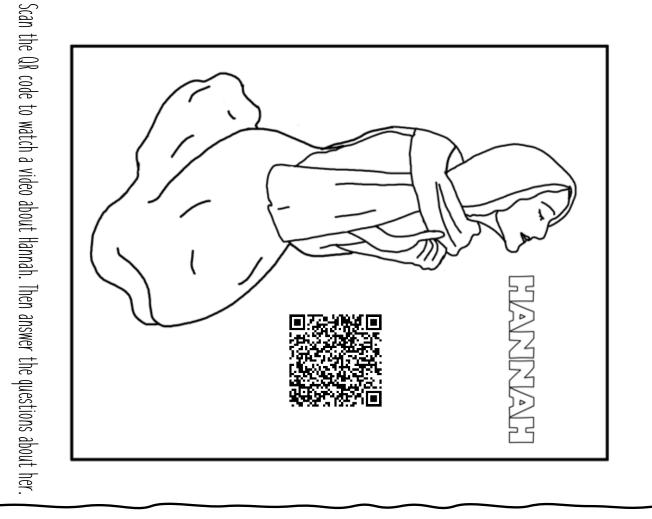
"Hannah"

"Samuel the Prophet"

"Ruth and Naomi" story from The Friend



Glue the picture onto the outside of a paper bag. Place the question strips inside of the bag.



Read 1 Samuel 1:10. Why was Hannah sad? What did she do when she was sad? Is it okay to pray when we are sad?

What are some things that would be good to talk about with God when you pray? Everyone take turns listing one thing you could say in your prayers. See how many rounds you can go without repeating something someone else said.

Scan this QR code for a song about prayer.

Sing along and discuss how you can feel Heavenly Father's presence when you pray.



Read Hannah's words of praise in 1 Samuel 2:1-10. How did she feel when the Lord answered her prayers and blessed her with a child?

Scan this QR code for a song about sunshine. While listening, draw a picture of a sun on a blank piece of paper. Inside the sun, draw pictures of things the Lord has given you that help you feel happy! See how many you can draw before the song is done.



Scan the QR code to watch a video about Ruth and Naomi. Then answer the questions about them.

Scan the QR code to link to a story in *The Friend.* See if you can retell details of this story from looking at the pictures. What were some acts of kindness done by characters in this story?



Place the question strips inside of the bag

Glue the picture onto the outside of a paper bag

Name a time someone did something kind for you. How did it make you feel?

Name a time you did something kind for someone else. How did it make you feel?

Everyone take turns listing one thing you could say or do to show others you are a good friend to them. See how many rounds you can go without repeating what someone else said.

> Scan the QR code to listen to a song about kindness. Choose one kind thing you will do for a family member or friend this week.





Whither Thou Goest, by Sandy Freckleton Gagon



For This Child I Prayed, by Elspeth Young


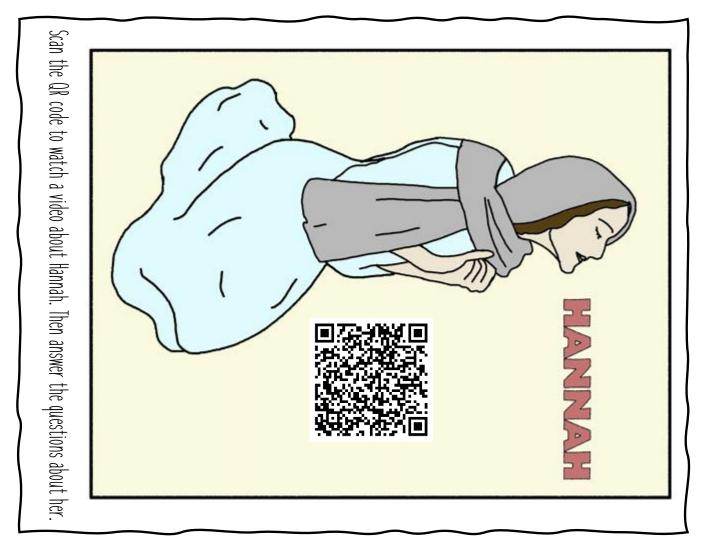


Illustration of Samuel hearing the Lord, by Sam Lawlor

Glue this picture piece onto the outside of a paper bag. Place the question strips inside of the bag.



Read 1 Samuel 1:10. Why was Hannah sad? What did she do when she was sad? Is it okay to pray when we are sad?

What are some things that would be good to talk about with God when you pray? Everyone take turns listing one thing you could say in your prayers. See how many rounds you can go without repeating something someone else said.

Scan this QR code for a song about prayer.

Sing along and discuss how you can feel Heavenly Father's presence when you pray.



Read Hannah's words of praise in 1 Samuel 2:1–10. How did she feel when the Lord answered her prayers and blessed her with a child?

Scan this QR code for a song about sunshine. While listening, draw a picture of a sun on a blank piece of paper. Inside the sun, draw pictures of things the Lord has given you that help you feel happy! See how many you can draw before the song is done.



Scan the QR code to watch a video about Ruth and Naomi. Then answer the questions about them.



Glue this piece onto the outside of a paper bag Place the question strips inside of the bag.

Scan the QR code to link to a story in *The Friend.* See if you can retell details of this story from looking at the pictures. What were some acts of kindness done by characters in this story?



Name a time someone did something kind for you. How did it make you feel?

Name a time you did something kind for someone else. How did it make you feel?

Everyone take turns listing one thing you could say or do to show others you are a good friend to them. See how many rounds you can go without repeating what someone else said.

Scan the QR code to listen to a song about kindness. Choose one kind thing you will do for a family member or friend this week.



